

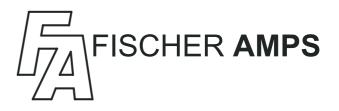
Dear customer,

Please fill out this order form completely for your UE custom in-ear monitors. On the second page you will find the instructions for the audiologist. Please print this sheet and take it with you to your ear impression appointment and submit it there. Then please send the completed form together with your ear impressions to Fischer Amps.

We will send you an order confirmation by email within 5 days of receipt.

Model selection (please)						
UE PREMIER (21 drive		Ambient option				
UE LIVE (8 drivers, 5-v		Ambient option				
UE 18+ PRO (6 driver	s, 4-way crossover)	Ambient option				
UE 11 PRO (4 drivers,	3-way crossover)	Ambient option				
UE 7 PRO (3 drivers, 3-way crossover)		Ambient option				
UE 6 PRO (3 drivers, 3-way crossover)		Ambient option				
UE 5 PRO (2 drivers, 2	e-way crossover)	Ambient option				
UE Reference Remast	tered (3 drivers, 3-wa	y crossover)				
• Color and design selection	on, page 3 (desired co	olor / design)*:				
• Further design options:	without UE Logo) (surcharge) 🔲 own logo oder graphic (surcharge)				
• Cable length:	🔲 50ʻ (127 cm)	🗌 64' (164 cm)				
• Cable color:	🗌 clear	🗌 black				
• Transport case:	square	ound round				
Name on Case (If different f	rom First Name and Name):	(Max. 25 letters)				
Further informations :						
Name*: First Name*:						
Street:						
Zip Code:	Town:	Country:				
Mobile phone:	Mobile phone: Email:					
Notes:						
	5	and consent to the use of my data for the order. ng and for product service purposes at Fischer Amps				
Signature* :	Signature* : Date*:					

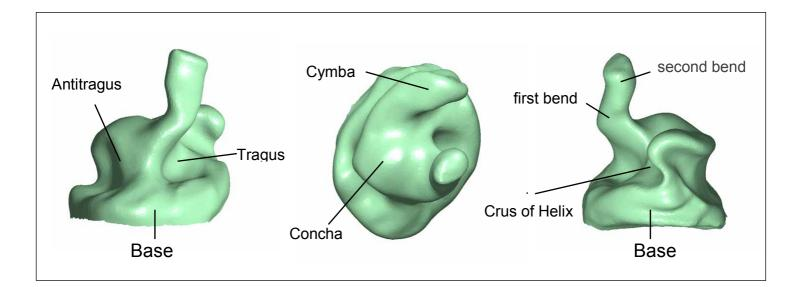
FISCHER AMPS, Hans-Ulrich-Breymann-Str. 3, 74706 Osterburken / Germany Email: info@fischer-amps.de, Phone: +49 6291 64879 0



Important information on taking ear impressions for professional custom-made in-ear earphones:

- 1. For taking ear impressions, use fine-grain, easily flowable ear impression silicone for a high level of impression precision and, if possible, flat impression pads or cotton pads that match the diameter of the ear canal.
- 2. When taking the ear impression, the mouth should be relaxed and closed until the ear impressions are taken. No chewing movements during the curing process, please!
- 3. When inserting the ear impression material into the ear, ensure that all areas of the outer ear shown in the example image and up to the second bend of the ear canal (see below) are completely molded without air traps. It is also important that ear impression material is built up in the area of the base, since the area of the outer concha is also very important for the construction of the earpiece and the positioning of the connector.
- 4. If the finished ear impressions are scanned with an ear impression scanner, please save the scan data for transmission as Name_First name.stl files and send them as a file attachment by email to info@fischer-amps.de.

If you have further questions, please contact FISCHER AMPS: Phone: +49 6291 64879-0, Email: info@fischer-amps.de



FISCHER AMPS, Hans-Ulrich-Breymann-Str. 3, 74706 Osterburken / Germany Phone: +49 6291 -64879-0, Email: info@fischer-amps.de, www.fischer-amps.de

	UE COLORS / E TRANSLUCE		SURCHARGE	SPARKLE	SURCHARGE +100 € net
UE LOGO NO SURCHARGE UE NEW LOGO UE NEW LOGO OWN INITIALS SURCHARGE +50 € net (MAX.TWO LETTERS)	CLEAR CLEAR	INT INC INT INT INT INT	SOUCCHARGESOUCCHARGESoucchargeGrand and an	SILVER SPARKLE SILVER SPARKLE BRIGHT YELLOW BRIGHT YELLOW SKY BLUE SPARKLE Marine Teal Description Description	First function for the function of the funct
FA		KY RED SLUCENT JET BLACK TRANSLUCENT NO SURCH	HARGE	VIOLET SPARKLE UUCKY RED SPARKLE SPECIALITY	JET BLACK SPARKLE SURCHARGE +100 € net
OWN INITIALS CHROME HALO SURCHARGE +200 € net		UE UE GOLDEN YELLOW	CITRUS ORANGE	OLIVE CAMO	EBONY ZEBRAWOOD FLAME MAPLE
HALO GOLD		RINE TEAL EMERALD GREEN	BUBBLE GUM PINK	COLOR WAVES	BRUSHED TITANIUM MIRRORED GOLD CARBON FIBER
HALO CHROME					HAWAIIAN SHIRT SPRING ELOWERS

LILAC

VIOLET

LUCKY RED

JET BLACK

LIGHT BROWN

DISTRESSED JEANS HAWAIIAN SHIRT SPRING FLOWERS MOTHER OF PEARL

AGED LINEN

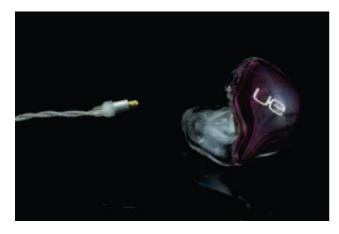
BLACK MOTHER OF PEARL

ULTIMATE EARS.



Dimensions : 8.3 x 7.3 x 4.1 cm

CABLES



NEW

The new UE SuperBax cable and IPX connection system.

No phase connector issues. Strong connection with double spring mechanism. sweat-proof, weather-proof, tour-proof.

Maximum strong, but also fine cable quality with low impedance. New fixable neck slider.

Available in 127 cm (50') and 163 cm (64') Color: transparent and black

CASE